Sanitary partition wall type SVF30 JUMP Cubicle system made of 30 mm chipboard





\checkmark

BEFORE WE EXPECT TRUST FROM OUR CUSTOMERS, WE PROVIDE EVIDENCE that's us!

ENVIRONMENT & SUSTAINABILITY that's us!

Sustainable management and careful use of resources are a matter of course for us and part of our corporate philosophy. This basic idea is consistently integrated and lived in our work processes. We are proud to be the first certified manufacturer of partition systems and lockers in Germany to operate according to the FSC[™] and PEFC guidelines.

PEFC - registered

We pay attention to a sustainable supply chain in which our products are procured under ecological, economic and socially just aspects.

FSC[™] - certified

As the first certified manufacturer in the area of partition systems and lockers in Germany, we make an active contribution to the protection of our earth with this future-oriented procurement method. We supply almost our entire range from sustainable wood in accordance with the specifications of the FSCTM.



SEC More current More cure current More current More current More c

TÜV NORD GS TESTED SAFETY that's es!

Tested and certified by TÜV NORD these products meet the requirements of the Product Safety Act ProdSG § 21 Registration No. 44 329 14148802



MADE IN GERMANY that's us!

Our products are manufactured for you at the company site in Horhausen, Rhineland-Palatinate. This is the only way we can guarantee the high quality standards we set for our products.



PREQUALIFIED that's us!


We are registered in the list of prequalified construction companies with the number 010.049740, proving that we are qualified for the products and services we offer.



INNOVATIVE & DESIGN-ORIENTED that's us!


With our design-oriented and innovative products, we convince not only our customers, but also national and international committees.





Floating toilet partitions.

The use of recessed supports and a recessed headrail gives a floating impression to the toilet partition wall SVF30 JUMP. This ensures a certain lightness and a lot of elegance in the sanitary room. A play of colours allows countless design possibilities and with motif prints, every partition becomes unique. SVF30 JUMP is ideal for the implementation of individual room concepts in dry WC rooms.



Interesting facts about SVF30 JUMP

WC partition walls made of 30 mm thick chipboard with ABS strips

- Recessed supports and headrail give a floating look
- Floor clearance ensures a quick and effective cleaning
- ABS strips in the same colour as the panels
- Wall connections are done as shadow gap
- Hardware made of anodized aluminium
- Flush fitted front on the outside of the cubicle
- Easy to clean and maintenance construction
- Suitable for dry rooms
- Large variety of decors and colours
- System will be produced acc. to the building site dimension









(1) Privacy scr

Privacy screens made of 13 mm solid grade laminate

- Wall-mounted privacy screens
- Revolving edge is always black
- Installed with durable aluminium holders
- Waterproof
- Wall-mounted structures without bottom support feet are particularly hygienic, since floor cleaning can then be faster and more efficient
- Wide range of colors available
- Motif prints are optionally available
- Privacy screens will be produced acc. to the building site dimension

(2) + (3)

(3)

Privacy screens made of 30 mm thick chipboard

- Wall-mounted privacy screens
- ABS strips and panels in the same colour
- Installed with durable aluminium holders
- Wall-mounted structures without bottom support feet are particularly hygienic, since floor cleaning can then be faster and more efficient
- Wide range of colors available
- Motif prints are optionally available
- Privacy screens will be produced acc. to the building site dimension



Handrail for toilet partition type SVF30 JUMP

- Matt, natural anodised
- Very easy to clean
- Integrated Free/engaged indicator (4)
- Emergency opening located below allows the locked door to be opened from the outside (5)
- Optional available with LED
- Optional energy-saving LED strip shows the locking status clearly visible
- Very good grip, because of the body-friendly shape

Possible Variation:

(1)

- Handrail adapted to the door length, always until the top edge of the door
- Optional available: in combination with a LED strip

(2)

- Handrail 55 x 1.150 mm
- Optional available: in combination with a LED strip

(3)

- Handrail 55 x 500 mm
- Optional available: in combination with a LED strip







7

Features type SVF30 JUMP

Head rail:



- Head rail recessed by 150 mm behind the front wall
- Aluminium brackets and angles ensure a stable construction

Supports:



- Dividing wall with recessed aluminium support
- Support holder made of anodised aluminium
- Stabilisation of the front elements by means of T-connectors under the dividing wall and front element, tightly screwed

Hinges:



- Stainless steel hinge with high-performance polymer
- Treads guarantee absolute freedom from maintenance and a silence closing of the door

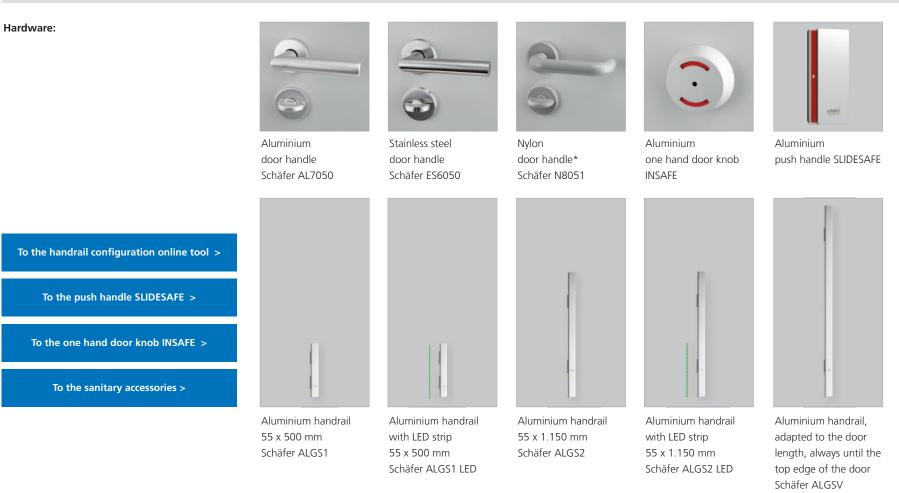


- Stainless steel rising hinge
- Doors with self-closing hinges are optional available



- Aluminium hinge
- Running surface made of high-performance polymer
- Optionally with or without self-closing function
- Optionally available

Variations of accessories type SVF30 JUMP



Buffer and hooks:

* All nylon finishes are available in

RAL 9010 and RAL 7038



Stainless steel buffer

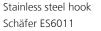


Nylon buffer* Schäfer N8015



Aluminium hook Schäfer AL7011







Aluminium handrail with LED strip, adapted to the door length, always until the top edge of the door Schäfer ALGSV LED



Nylon hook* Schäfer N8010

Aluminium buffer	St
Schäfer AL7015	S

Schäfer ES6015

9

Accessories for type SVF30 JUMP BLACKLINE

Fittings from the BLACKLINE design series can be selected as an option for type SVF30 JUMP.



BLACKLINE aluminium one-hand door knob INSAFE with clearly visible free-occupied indicator



BLACKLINE stainless steel door handle with free-occupied locking device and emergency opening slot on the outside of the cubicle



BLACKLINE aluminium door buffer, invisible fixation Schäfer AL7015S



BLACKLINE aluminium hook Schäfer AL7011S



BLACKLINE aluminium hinge with self-closing function





Colours type SVF30 JUMP

Panels:

ABS strips:



Profiles:

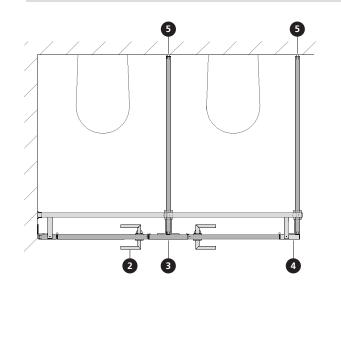
anthracite (3004) and black (3009) are available.

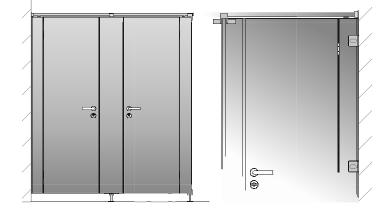
Special colours for panels, ABS strips and profiles in all RAL colours and special accessories are available upon request. Ask us!

There may be a difference between printed colours and real colours.

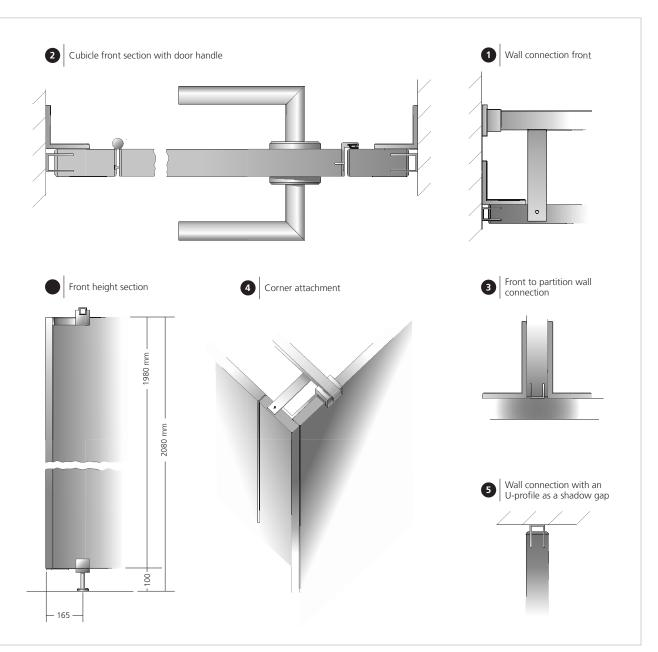


Technical design of cubicle system type SVF30 JUMP





Because of the floating system, a stable wall connection of the front elements is essential. Please note our technical sheet for details.



We reserve the right to make technical alterations.







10/24

Schäfer Trennwandsysteme GmbH

Industriepark 37, D-56593 Horhausen, Fon: +49 (0)2687/9151-0, info@schaefer-tws.de, www.schaefer-tws.de